













## JUST MINUTES

## FROM THE FOREST TO THE CITY











ERNATIONAL AIRPORT IMG WORL



































































Two elegant, pastel palettes offer you the option between earthen or nightly highlights.

RADIANCE I TWILIGHT





## RADIANCE+ UPGRADE










GENERAL FLOORING

**GENERAL PAINT** 

TIMBER DOOR JOINERY







KITCHEN
COUNTERTOP &
BACKSPLASH

LAMINATE KITCHEN CAB.

LAMINATE WARDROBE DOOR













BATHROOM BATHROOM WALLS FEATURE WALL

BATHROOM LAMINATE FLOORING BATHROOM VANITY


BATHROOM COUNTER

OUTDOOR FLOORING



### TWILIGHT+ UPGRADE










GENERAL FLOORING

**GENERAL PAINT** 

TIMBER DOOR JOINERY







KITCHEN COUNTERTOP & BACKSPLASH

WALLS

LAMINATE KITCHEN CAB.

LAMINATE WARDROBE DOOR













BATHROOM BATHROOM FEATURE WALL

BATHROOM LAMINATE FLOORING BATHROOM VANITY

BATHROOM COUNTER

OUTDOOR FLOORING



Notes: Actual colours may differ depending on the paper and ink used for printing the lighting conditions and other conditions affecting colour display. The Seller cannot guarantee that the depiction of any materials will be accurate



## FLOOR PLANS



Welcome to your front-row home, where colours, textures, shapes and light seamlessly blend together.

### BALCONY 4.5 X 1.4 m LIVING 4.1 X 2.8 m DINING 4.1 X 2.2 m BEDROOM 3.2 X 3.0 m BATHROOM 1.7 X 2.6 m FOYER KITCHEN 1.4 X 3.0 m 2.7 X 2.7 m LDRY 1.1 X 1.2 m

### 1 BEDROOM

MIN AREA SQ. FT MAX AREA SQ. FT

1 BED 675 1,111





### BALCONY 4.9 X 3.0 m LIVING 3.5X 4.0 m DINING 2.5 X 4.0 m W.I.R 1.7 X2.0m MAST BATH 1.8 X 2.6 m KITCHEN 2.7 X 2.7m MASTER BEDROOM 3.4 X 3.2 m FRIDGE FOYER BEDROOM CORRIDOR 1.4 X 4.8 m 3.6 X 3.0 m 6.0 X 1.2 m BATHROOM 2.8 X 1.8 m LDRY 1.7 X1.7 m △ ENTRY

## 2 BEDROOM

MIN AREA SQ. FT MAX AREA SQ. FT 2 BED 1,092 1,931





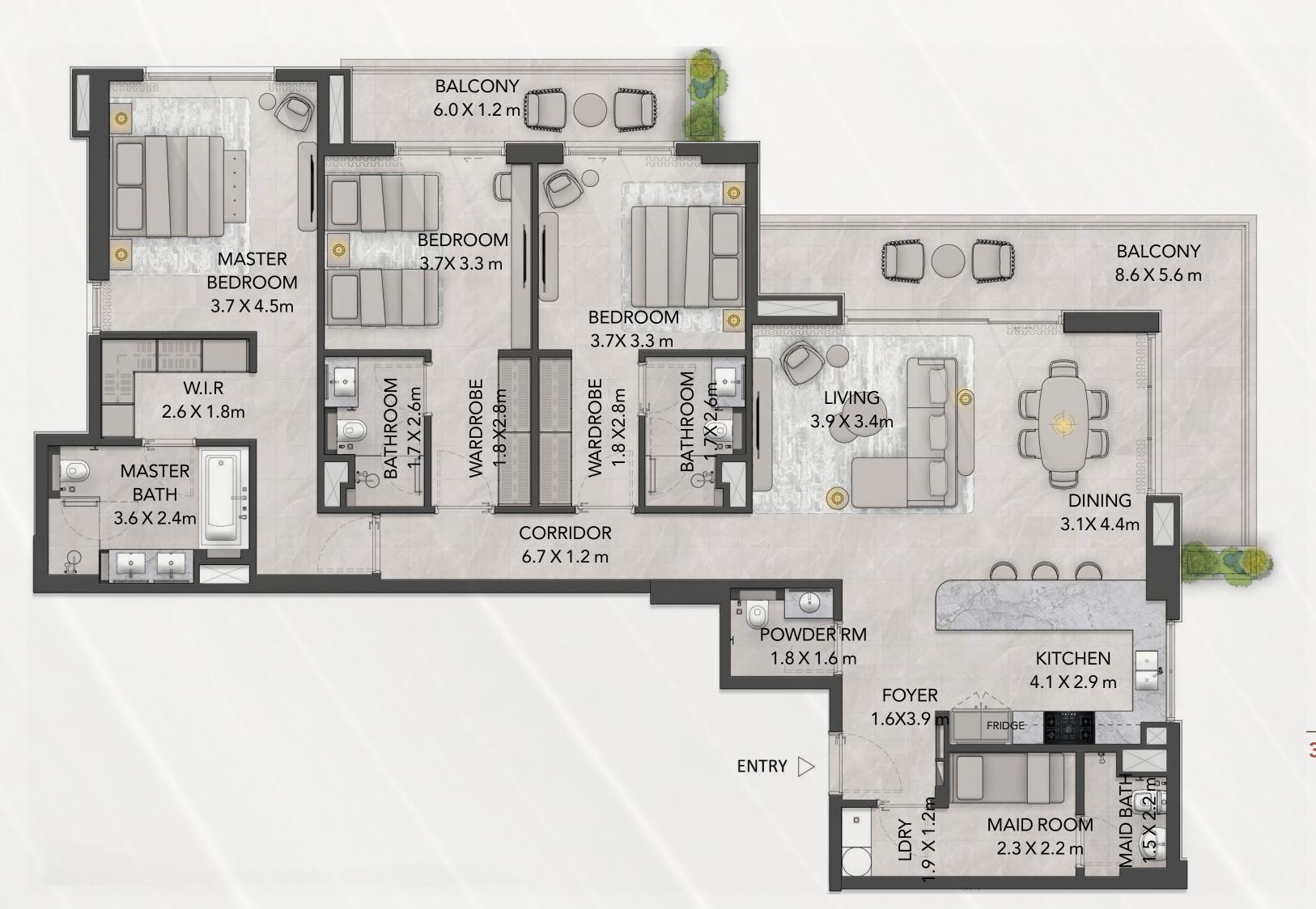
# 2 BEDROOM PLUS

MIN AREA SQ. FT MAX AREA SQ. FT 2 BED+ 1,586 1,864



△ ENTRY

### 3 BEDROOM



MIN AREA SQ. FT MAX AREA SQ. FT 3 BED 2,160 2,332







MIN AREA SQ. FT MAX AREA SQ. FT 3,246







MIN AREA SQ. FT MAX AREA SQ. FT 3,246



## SIGNATURE LIVING

BY MAJID AL FUTTAIM

In 1992, our founder Mr. Majid Al Futtaim envisioned how to create a space in which families, friends and communities could craft lifelong memories. He wanted to transform shopping, entertainment, and leisure to create great moments for everyone, every day. As well as our world-renowned retail establishments, we create masterful living spaces within five mixed-use communities through the art of placemaking, housing more than 2,500 families across the UAE, Oman, and Lebanon.

AT THE

LYOU NOY L

Brought to you by

